ADARSH WORLD SCHOOL

HOLIDAY HOMEWORK 2023-2024

Class - 1



ENGLISH



- Help your parents at home by putting your things in place.
- Listen to your elders.
- Avoid playing in the sun.
- Drink plenty of fluids like water, juice etc.





"Let's take the time to say "Thanks, Dad.

I'm glad you're mine. You are my 'Super Hero'.'

Father's Day Activity Children can do any one of the

following activities to gift their father on this special day.

- > Paper trophy
- > Badge using fan folding
- > A card

For your reference-














Read the passage and answer the questions by highlighting the evidence.



I see a dog

The dog is on the mat .

The dog wants to play with cat.

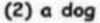
It has a big cap.

The dog likes to eat ham.



What do I see ?

(1) a bug (2) a dog



(3) a rat









Where is the dog?



(3) on the mat









What does dog eat?

(1) a bun



(3) the jam







Make a Family Tree by pasting pictures of your Family Members



 Read the words given in the box below and arrange and write them alphabetically A to Z in each of the column.

Adil parrot hospital duck top

Chris eraser beach lion zoo

fork supermarket zebra sister Muscat

Varun cat brother laptop pillow

Person	Place	Animal	Thing

HINDI

- स्वर और व्यंजन का अभ्यास लिखित रूप से 2 बार करें 1
- दो तीन व चार अक्षर वाले शब्दों को याद करें 1
- व्यंजनों पर आ, इ की मात्रा का लिखित अभ्यास करें।
- पाठ 1,2,3 का मौखिक अभ्यास करें 1
- कक्षा में कराए गए संपूर्ण कार्य को यद करें.

चित्र के अनुसार सही शब्द पर निशान लगाओ।

	आदमी	ऋषि	सूरज
	एड़ी	पेड़	पैर
00	छड़ी	ऐनक	कान
	ओखली	हल	साबुन
	हाथ	औरत	लड़का
	अंगूर	आम	सेब

ुरवर – खाली स्थान में सही वर्ण भरो –


—— आ, —— ई, —— फ, —— ऐ —— औ —— अं —— I

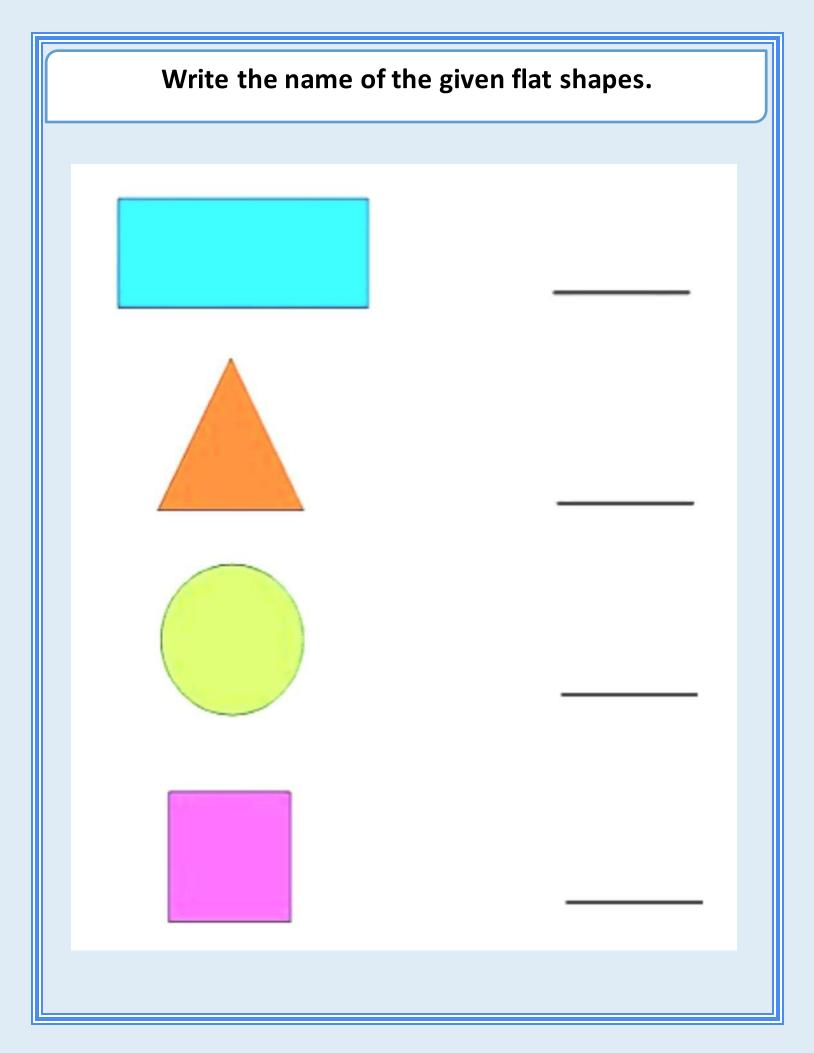
<u>ं</u>व्यंजन – खाली स्थान में चित्र देखकर सही वर्ण भरो

		1	7			
(क	P	*		ঙ	
	-	b	M	झ	স	
		ਰ	ড		ण	
S. S	त	थ		ध		
	Ч		ब	भ		
	य	र				THE STATE OF THE S
	श		स			×

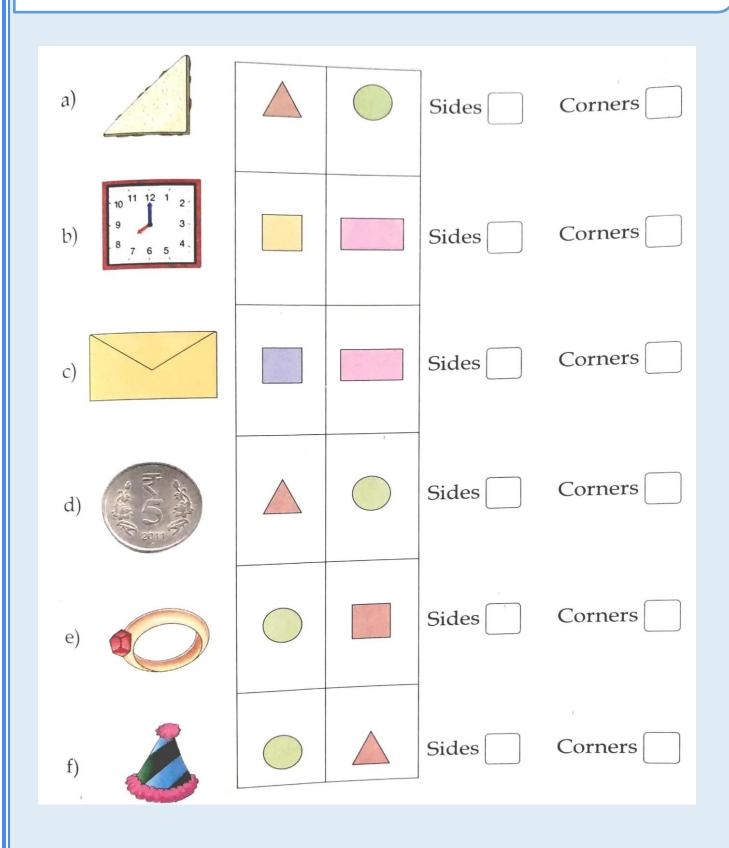
MATHS

Circle odd objects from the following

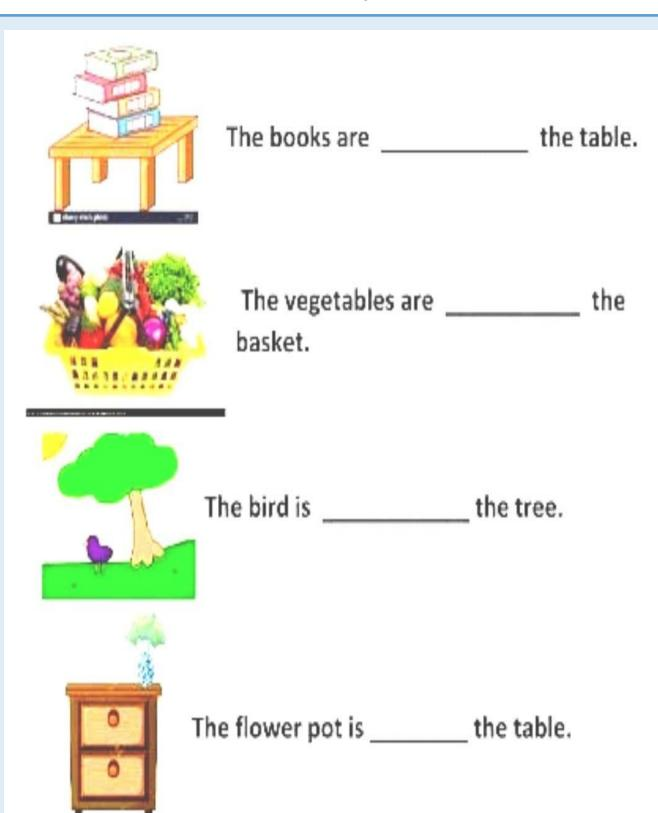




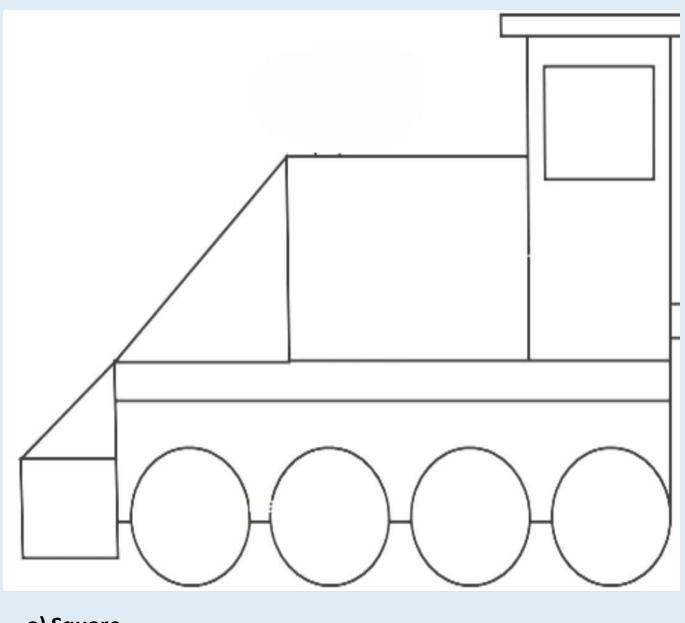
Look at the given pictures and circle the shape. Write the number of sides and corners for each shape.



Look at the following pictures carefully and fill in the blanks with correct position words.



Count and write how many shapes of each type are there in the picture.



- a) Square
- b) Rectangle
- c) Circle
- d) Triangle

Trace the outline of the given objects.

ERASER	BOTTLECAP



Vegetable Printing

Vegetable printing is a simpl art that even small children can try out. You need only some veegtables, a piece of chart paper and water point to make the print. Vegetables can be cut lengthwise or breadth wise to make beautiful patterns of circle, trainagle, square, star, heart etc according to your ideas.



- **Project:** Make a hanging photoframe by using waste mterials (icecream sticks, paper or plastic flowers, gliter sheets, cardboard etc.)
- Learn and Practice Chapter 1 and 2
- Do given worksheets

uncle	grandfather
brother	daughter
mother	aunt
grandmother	great grandmother
nephew	
wife	sister
son	father
great grandfather	niece
rotherb	randerthomg —
	tersis —
phenew	

My Body

How many do you have? Fill in the blanks. Only use numbers



My Sense Organs

Write the Names of any two things with.

Α	Sweet in taste
В	Good smell
С	Soft to touch
D	Bitter in taste
E	Bad smell

ART AND CRAFT

Roll No- 1to 20: (Lakshadweep)

- Paste 5 pictures of food, famous paintings, tourism places, dress on chart paper.
- Make 3D model mini beach in Coconut Shell.

Roll No -21 to 40: (Andaman and Nicobar)

- Paste 5 pictures of food, famous paintings, tourism places, dress on chart paper.
- Make 3D model mini beach in Coconut Shell.

Art book: Do Pages 11 to 19

COMPUTER

Draw different parts of Computer in A4 size sheet.

Learn spelling of all parts of computer.



Make a poster of famous personalities of India on A3 size sheet and name them.

Do Page no. -4, 5, 6, and 7 in GK book